## olithy Palm Desert Community Profile

## **Demographics**

(		
•	Population	51,202
•	Race/Ethnicity	82.5% White
•	Median Household Income:	\$ 52,053
•	Poverty Level	10.5 %

•	Walkability score	25
•	Farmers markets	1
	Number of Parks	12
•	Geographic location:	
	Eastern County	



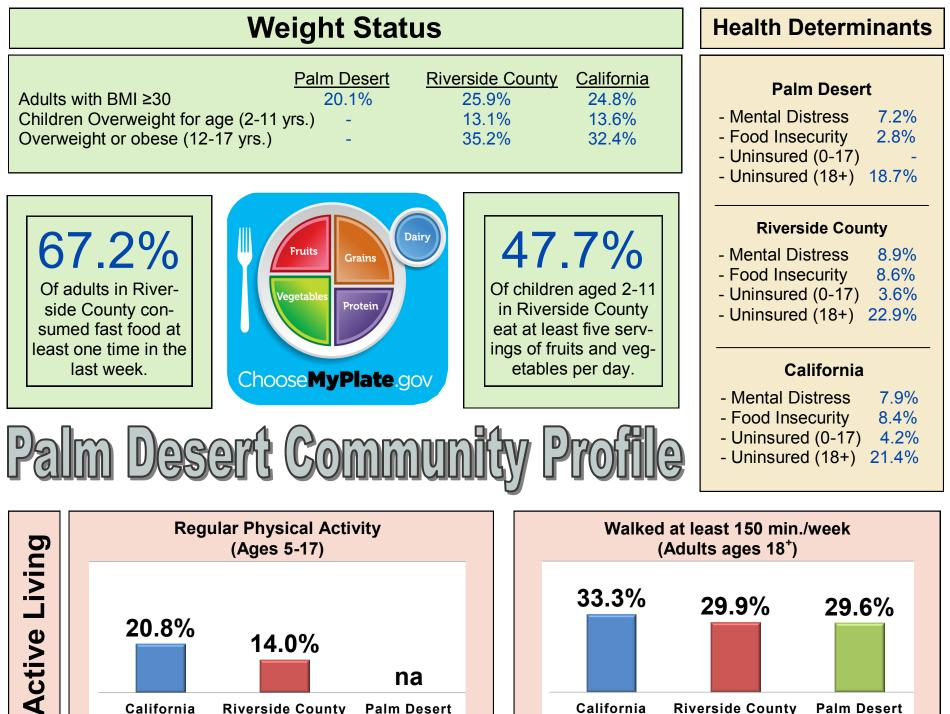
## What is Palm Desert Doing?

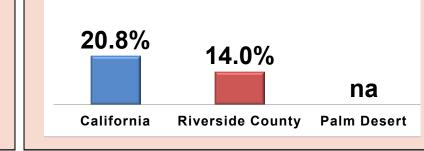
The city of Palm Desert is a growing city full of opportunities to be physically active and involved in the community. Palm Desert has a resort Golf course, diverse and integrated parks, hiking trails, wild life in open space land, aquatic center, amphitheater for musical concerts, sports fields, and biking trails. The city also plans events and attractions that create opportunities for economic development. Art sculptures throughout the city promote the arts, and highlight culture and walkability in Palm Desert. For more information and highlights

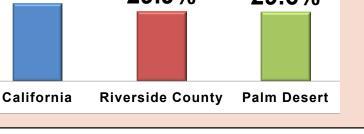
Photo © 2014 Palm Desert, California/ www.palm-desert.org Socio-demographic indicators are from 2013-2015 U.S. Census Bureau



**Riverside** Walk score retrieved from: www.walkscore.com University Markets: http://www.seecalifornia.com/events/farmers-market/riverside-county.html HEALTH SYSTEM Park details: http://www.riversideca.gov/park\_rec/facilities.asp Public Health







Data is based on 2011-2012 California Health Interview Survey results

Last updated: 03/31/2016